More versatile, for even closer cuts! The best plunge-cut saw we've ever made. Plunge-cut saw TS 55 R

FAST

TS 55 R

so.

30

07

20

ed SH





Flexibility increased; control improved.

Even more precise. Staying true to the principle of perfection. **The new TS 55 R. The best plunge-cut saw we've ever made.**



An outstanding feature is the ultra-flat housing, with the extraction socket shifted inwards to create a completely even surface. It is now possible to saw along edges just 12 mm away from a wall. Fitted with an optional viewing window or splinter guard, the new TS 55 R ensures even greater control and perfect results.


There's also the newly developed guide knife. It comes out in front of the saw blade for safety and ease of placement in existing cuts. And last but not least, an expanded bevel angle setting and dual display for cutting depth setting, guaranteed to give you even more precision and ease of operation.

In other words, a TS 55 which is still unmistakably just that, but one that gives you noticeably more in every application situation.



A classic re-defined. **For even greater versatility.**

- ▶ Saw joins and gaps in floors, ceilings or doors, from 12 mm
- Quickly create shadow gaps (in widths from 12 to 46 mm) with the shadow gap guide (available as accessory)
- ▶ For use on a range of materials: from plaster- and building board, over plastics such as Plexiglas, to non-ferrous metals such as aluminium
- ▶ Cutting recesses in doors and kitchen worktops
- ▶ Ready for any task in seconds FastFix allows quick and easy change of saw blades



he new, spring-mounted guide knife comes out in ront of the saw blade and can be inserted easily 1 an existing cut, e.g. when shifting the guide rail. The angles 0° and 45° can be set directly using detents. The expanded setting range, from -1° to 47°, means that negative angle cuts are now possible as well.



Easy to read and to set: the dual cutting depth scale for work with and without a guide rail. With extra-large print and the option of fine adjustment. For top-quality results work with the guide rail for clean cuts, free of tear-out. The TS 55 R is secured with guidance jaws, which are adjusted without the need for tools, for zero-play motion along the rail.



Cut with guide rail with splinter guard

Cut with guide rail without splinter guard

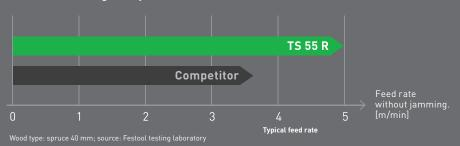
The splinter guard is easy to position and can be swapped for the transparent viewing window without the use of tools. Using the splinter guard and guide rail together guarantees cuts free of tear-out on both sides.



rr.

For perfect cut-outs, e.g. in kitchen worktops plunge cuts must be positioned exactly along the scribed line. Meanwhile, the transparent viewing window gives a perfect view of the end marking, such as in corners.

Powerful: the high torque of the TS 55 R



Dutstanding feed rates: up to 5 m per minute without jamming. MMC-Electronic keeps the speed at a constant level, which you can set as required. Soft start, protection from overheating and overloading and triple motor bearings provide durability, while the quick-acting brake provides safety.



Compact Module System: turns the portable plunge-cut saw into a bench saw.



2 Combination bevel: for direct transfer of angle to workpiece.



3 Kickback stop: keeps the plunge-cut saw firmly on track and acts as a limit stop.



4 Deflector: helps the dust extraction hose to slide perfectly.




5 Parallel side fence: ideal for low-volume batches of identical cuts.

Go a cut above the rest. With Festool systems.



| Technical specifications TS 55 R | |
|---|-----------------|
| Power consumption | 1,200 W |
| No-load speed with electronics | 2,000–5,200 rpm |
| No-load speed without electronics | 6,300 rpm |
| Saw blade diameter | 160 mm |
| Bevel angle range | -1° to 47° |
| Cutting depth | 0–55 mm |
| Cutting depth 45° | 0–43 mm |
| Clearance when sawing next to walls | Min. 12 mm |
| Weight | 4.5 kg |
| | |

| Package contents | Order no. |
|--|-----------|
| Plunge-cut saw TS 55 REBQ-Plus-FS 240V + carbide fine tooth saw blade W48, guide rail FS 1400/2, splinter guard, viewing window, operating tool, in a SYS 4 T-LOC SYSTAINER | 561655 |
| Plunge-cut saw TS 55 REBQ-Plus 240V + carbide fine tooth saw blade W48, splinter guard, viewing window, operating tool, in a SYS 4 T-LOC SYSTAINER | 561555 |



| | Accessories Package contents | Order no. |
|----|---|-----------|
| 1 | Module CMS-MOD-TS-55-R including plunge-cut saw TS 55 REBQ-Plus | 570282 |
| 2 | Combination bevel FS-KS | 491588 |
| 3 | Kickback stop FS-RSP | 491582 |
| 4 | Deflector FS-AW | 489022 |
| 5 | Parallel side fence FS-PA | 495717 |
| 6 | Sliding table ST max. working width for trimming cuts 830 mm | 492100 |
| 7 | Guide rails available in sizes 800 mm to 5,000 mm. | |
| | Visit www.festool.com.au or www.festool.co.nz for more information | |
| 8 | Parallel side fence PA-TS 55 parallel guide, can also be used as a baseplate widener, | 491469 |
| | max. workpiece width 100 mm | |
| 9 | Lever clamp FS-HZ 160 | 491594 |
| 10 | Cover ABSA-TS 55 for improved dust extraction; can also be used as shadow gap guide | 491750 |
| 11 | Fixed clamps MFT-SP | 488030 |
| 12 | MFT MFT3 Flexible table with perforated top and foldaway legs | 495315 |
| 13 | CLEANTEX CTM 26 for other dust extractors, see www.festool.com.au | 583848 |
| | or www.festool.co.nz | |
| | Splinter guard SP-TS 55 R for cuts free of tear-out | 499011 |



>>> Scan to view the product video!

Saw blades can be found at www.**festool**.com.au or www.**festool**.co.nz



Our tools live up to the claim "Made in Germany" – Tools for the toughest demands. Visit www.**festool**.com.au or www.**festool**.co.nz for more information



Festool service: Extended 3 year warranty. Visit www.**festool**.com.au or www.**festool**.co.nz for more information



Built to last, recycling, waste prevention – for a cleaner environment. Visit www.**festool**.com.au or www.**festool**.co.nz for more information



Tools for the toughest demands

Tooltechnic Systems (AUST) Pty Ltd

Postal address: PO Box 4401 Dandenong South VIC 3164 Australia Service Hotline: 1800 063 900 Phone: 03 9799 9733 Fax: 03 8795 9221 E-mail: sales@tooltechnic.com.au

Tooltechnic Systems (NZ) Ltd

Postal address: PO Box 258-078 Botany, Manukau 2163, Auckland New Zealand Service Hotline: 0800 337 8665 Phone: 09 272 2220 Fax: 09 272 2230 E-mail: sales@tooltechnic.co.nz

www.**festool**.com.au www.**festool**.co.nz

| D | ea | le | r |
|---|----|----|---|

Festool TS 55 R Valid from August 2012

Order no. 62031



Errors and omissions excepted. Products may differ from those depicted. Prepared for TTS Tooltechnic Systems AG & Co. KG, 73240 Wendlingen, 04/2012