
Over Edges, Curves and Surfaces.

The Festool Router Systems.



FESTOOL



Because routers must fulfil many different requirements.


The next few pages deal with edges, shapes, surfaces and wood joinery. When making high quality furniture, absolute precision is paramount – without any compromises. For this reason, Festool offers not only a comprehensive router and trimmer program but also the right accessories. From routers to multifunctional routing templates. These unique routing systems will make your work easier. Day after day.

Be inspired!

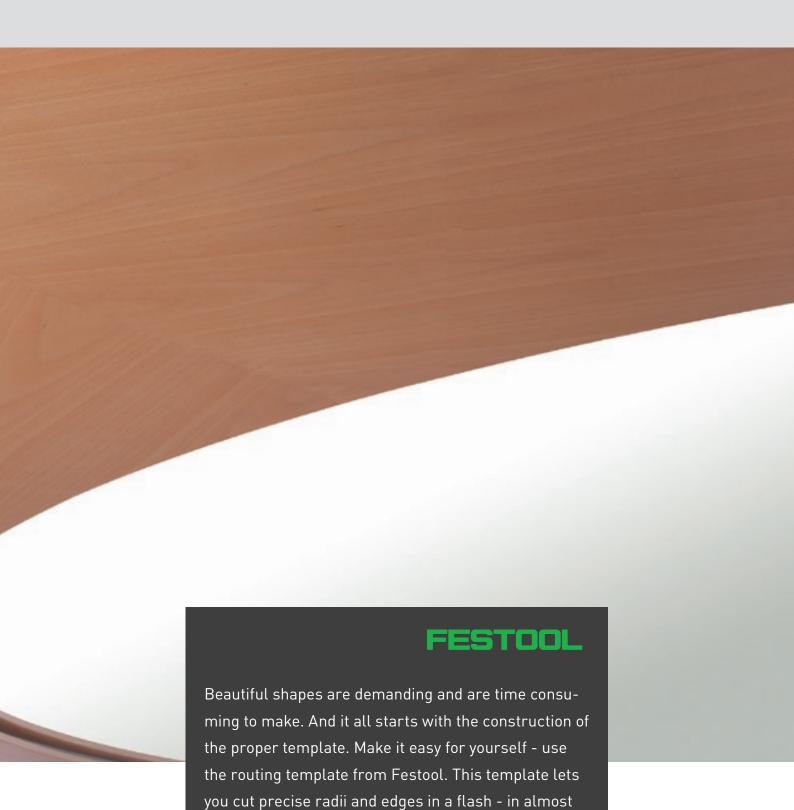
Routing shapes	4
Routing edges	12
Routing surfaces	22
Perfect joining	28
Overview of router systems	34

Exciting curves.

How to shape work pieces perfectly.







every size and shape.

www.**festool**.com.au

Quickly make small radius cuts



Small radius cuts for bistro tables, loud speaker enclosures, glazed panels, and sinks can be made precisely and easily by using the MFS routing template.






A template is necessary for producing radius cuts with a router. Making a new template for every job is costly and time-consuming, so why not try the variable MFS routing template. By using the MFS routing template, you can get started very quickly by simply setting up the routing template on the radius and drilling a centring hole on the underside of the panel. The routing template with the centring pin need only be inserted in the hole and the router put into the copying ring holder - and you're ready to cut absolutely precise radii.



Perfect arcs with the routing template

Whether you want an inner or outer radius - the arc is ready in minutes. Because the Festool router copying ring matches the holder precisely - and the router can be smoothly and easily positioned within the routing template - the radius is correct the very first time. The router can be rotated at any time, making work significantly easier. And because the routing template can be easily extended, even radii of up to 4 m can be produced.




Festool means versatility.

Accessories from Festool are a perfect complement to the router and make it extremely versatile. Just the routing template alone is perfectly suited to a large number of routing tasks, such as making large and small radius cuts, or for rectangular and round cut-outs.





Large radius cuts with millimetre precision



Whether on formal dining tables or elegantly curved reception desks, large radius cuts can be made perfectly using the MFS routing template.



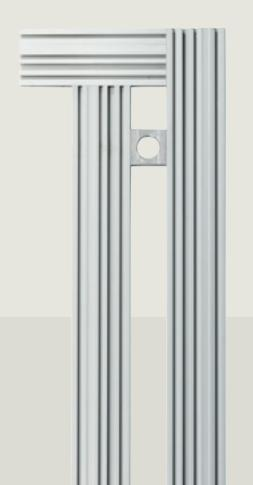


You can also save yourself a lot of time-consuming effort in making templates for large radius cuts whose centre points extend beyond the workpiece - just use the extension profile for the MFS routing template. The centring pin is attached to a suitable base outside the panel to be cut and the router, with a suitable bit, is positioned in the copy ring holder. The result is accurate to the millimetre, even for very large radius cuts.



Cutting large arc segments

The extrusions of the routing template extensions are light and rigid. No wobbling, no warping, nothing moves around – the radius remains precisely the way it was set. Even if radii of several meters are to be made, and several profiles with joining pieces are linked together.




Festool means precision.

Precise results that are easier and faster – that is why Festool develops the perfect accessories. That is why there is no slop with Festool routing templates and, even after repeated use, settings are reliably maintained.



An OF 2200 router with a 30 mm copying ring was used for the table top, extended with the MFS 700 routing template, two 2 m extension profiles and a 12 D 16/45 mm straight cutter.

Make cut-outs without tipping



When cutting-out openings for cooktops, sinks, ventilation gratings or glazed panels, the MFS routing template with tilt protection guarantees reliable results.



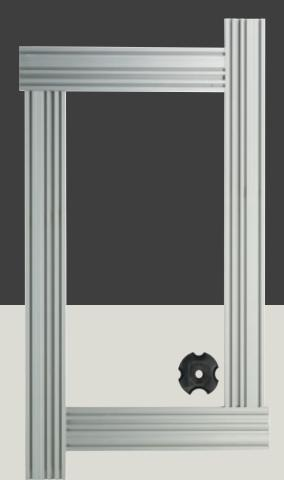


Cut-outs must be precise, especially when trenching in stages through thick panels. The routing template provides the precision - it can be set to the proper dimensions, fastened down and then you can rout through the material in one or more exactly identical stages. The shapes will match perfectly.



Tilt protection for large cut-outs

Secure placement of the router on straight paths and over edges tilt protection ensures that the router will not tip when making large cut-outs. With the copying ring inserted in the tilt protection mechanism, it moves along in any direction. This guarantees precise results even for large cut-outs.



Festool stands for reliability.

Results often depend upon small but critical details. Details that Festool always keeps in mind when developing new tools and accessories.

That's why we also have tilt protection – for secure placement and precise results.





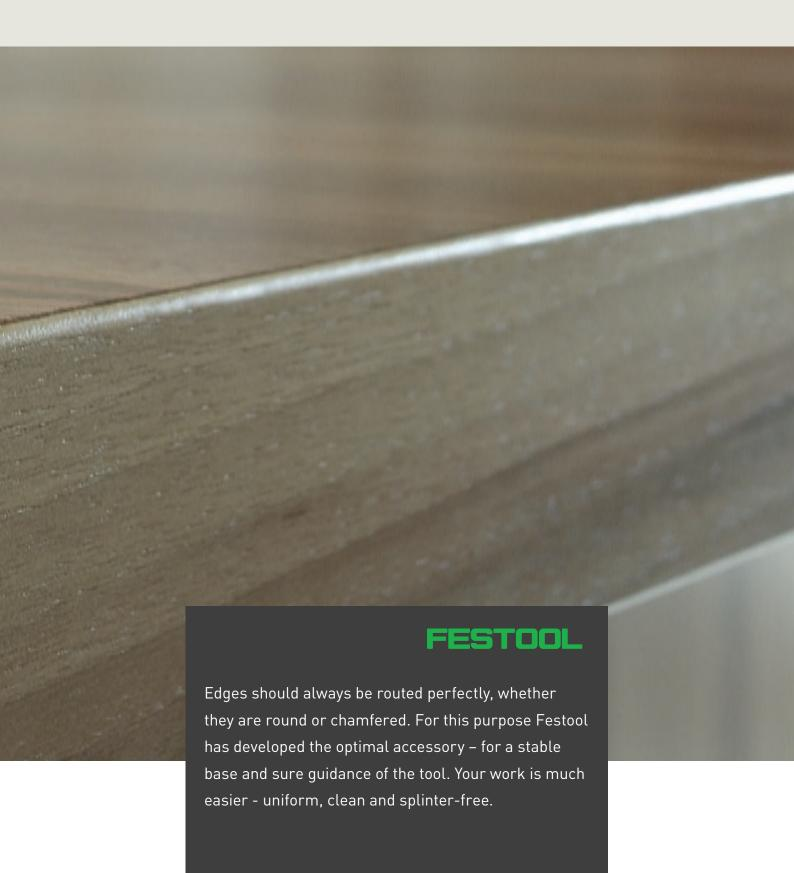
The cut-out for the stovetop was produced using an OF 2200 router, the MFS 700 routing template plus tilt protection and a 12 D 12/27 mm spiral cutter.

Perfect edges and corners.

A perfectly stable base is critical if a good result is to be produced.







Routing edges without tipping

Rout one edge after another, without flying chips and without tipping. This is done without any problems because of the chip deflector and the wide router base.





When routing edges, the balance of the router using a normal base is not ideal. It can tilt at any time and ruin the edge. Using the wide base from Festool, the support area is increased and the secure guidance of the router guaranteed. In seconds and without tools, you can replace the standard base with the wide base.



Precise edges without tipping

The advantages of the wide base become particularly clear when routing corners - the easily guided and perfectly balanced router always remains secure and the corners are quickly routed. The wide base ensures precise results, while the chips are extracted with the matching chip collector.



Festool guarantees ergonomics.


Festool power tools were developed for professionals. That is why they are also designed for faster, less tiring work. With their optimal weight distribution and ergonomic design, they also fit perfectly in your hand.





For trimming, the following were used: an OF 2200 router, a wide base, a chip collector and two bits; a 12 D 66,6/28 mm chamfer cutter and a 12 D 39,5/23,5 mm rounding chamfer cutter.

Trimming edges without errors



Routing marks on veneers cost time and money. For this reason, delicate materials require particular care - or the use of a 1.5° base and the 0FK 700 trimmer.





Trimming using the 1.5° router table

For trimming edges on veneered surfaces and edge banding, a trimmer with a 1.5° router base is the ideal choice. Here, the base is tilted by 1.5°, so the router is correspondingly tilted 1.5° at the edge. This creates a technical advantage that's not visible to the eye, yet prevents damage to the adjoining surface.

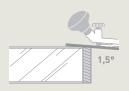
The 1.5° base is standard equipment with the Festool OFK 700 trimmer.



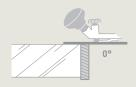
Flush trimming with the 0° router table

For work pieces that are veneered or coated, the edge banding must be cut flush with the surface. For this purpose, the trimmer can be changed to a 0° base without using tools. Now the trimmer is stable and perfectly perpendicular to the material.

With either base, the chips are extracted from above via an extractor hood.



1.5° router table for veneered surfaces



0° router table for flush trimming

Festool means innovation.

Special jobs require innovative solutions. From these solutions, Festool creates trend setting developments that make work faster, more precise and easier – such as the 1.5° router base for the Festool trimmer.










The dresser was made using the OFK 700 trimmer with a 1.5° router table and a D 19 mm round-over cutter.

Solid wood edging with large radii



Solid wood edging up to 28 mm wide can be quickly and reliably trimmed using a combination of a router and accessories for solid edging.





With Festool's innovative routing accessories, solid edging up to 28 mm thick can be trimmed with the handy OF 1010 router. By using the fine settings, precision in 1/10 mm increments is possible. Preparing edging is accomplished quickly and accurately, which is especially important for custom work.



Reliable edge work

The time saving accessory for routing solid wood edging is the compact, versatile edging set. The large surface of the edging base and the base of the router provide stability and speed when routing. And the Resitex coating prevents scratching of the material.



Festool means speed.

Festool accessories make work easier and, above all, faster. The edging set and router eliminate the need for additional tools.





For this dining table, an OF 1010 router, the Festool edging set and an 8 D 18/30 mm straight cutter were used.

Routing door seals

With practical routing accessories, locks, trenches for weatherstripping, flush bolts and lock boxes can be made quickly and easily.





Preparing solid wood doors for weatherstip inlays is generally a job done in the workshop on a spindle molder. With Festool routers and accessories, this type of work can be performed on site with identical results. Add in integrated dust extraction and the site remains free of dust while the work is being performed.



Router accessories for narrow edges

This acrylic edge routing accessory can be quickly adjusted to provide stable, precise and dust-free preparation of narrow workpieces - it's ideal for doors. Because of the clear view of the work piece, the router can be checked to ensure that it is always properly positioned on the edge. Simply secure the workpiece, connect the dust extractor and you're ready to go.



Festool is investing in your health.


A clean workplace provides a clear view of the work as well as clean air. By using the efficient dust extraction systems from Festool, the work environment remains free from harmful dust and you get a clear view of the routing site. Plus, your customer is happy that the worksite is clean when you're finished.



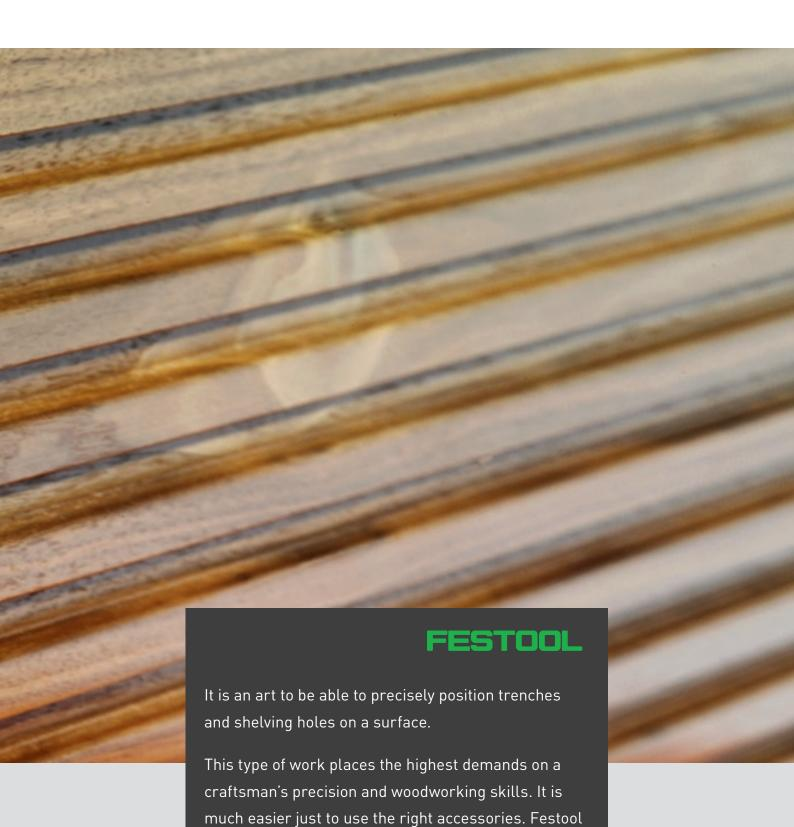


For cutting the trenches in these doors, an OF 2200, the router accessory and a specialty cutter from Festool for the acoustic and fire door seals were used.


Trenches and hole alignment. Always in the right location.







makes the work easier. And the results are perfect.



Many levels, a single slope - stair stringers can be made quickly and precisely by using a router and the MFS routing template.






When cutting stair stringers, the slope and tread dimensions usually have to be re-measured and laid out again and again. Using the Festool routing template, you simply set up the trench angle and tread dimensions once, then slide it along the stringer to the next tread position. It's far easier and more efficient than traditional layout methods.



Precise, reliable and repeatable

The effort required to set up the routing template is minimal. By using the ruler on the MFS and securely fixing it on the work piece, the systematic and reliable routing of uniform tread trenches is made easier.



Festool works in terms of **systems.**

There is a perfect tool for every task. And for every tool, there are the perfect accessories – from the matching router bits to the versatile routing template, from the worktop template and the edging set all the way to perfect chip extraction. Because Festool always thinks in terms of systems.



The following were used for the stair stringers: an OF 2200 router, an MFS 700 routing template, 2 angle stops, 2 one-hand lever clamps and a 12 D 12/27 mm straight cutter.

Quickly and precisely cut shelving holes and trenches



By having rows of holes, cabinets and shelves can provide customers flexibility. The holes will be very precisely cut by using the guide rail from Festool for producing shelving holes.






Precise shelving holes by using the guide rail

Shelving holes must be absolutely parallel, correctly sized and correctly spaced. A special Festool guide rail makes this task simple and fast. This guide rail has a row of holes on a 32 mm grid along which the router is positioned. The clever seesaw method allows you to quickly set the position for the next hole.



Precise routing on surfaces: the guide rail

The guide rail is the perfect accessory for cutting trenches in surfaces – with or without shelving holes. By using the guide rail adapter, the router is guided parallel and precisely to the rail. Guide rails that differ in length can be linked to one another, put on the work piece and fixed in place. In this way, trenches can be made exactly parallel or diagonal to an outer edge.



Festool increases flexibility.


The Festool FS guide system is made to be flexible. Shelving holes or trenches - cuts can be made precisely as well as duplicated as often as desired. And because of the no-slip and protective foam rubber strips on the bottom of the aluminium guide rail, it is possible to use a router on any surface.



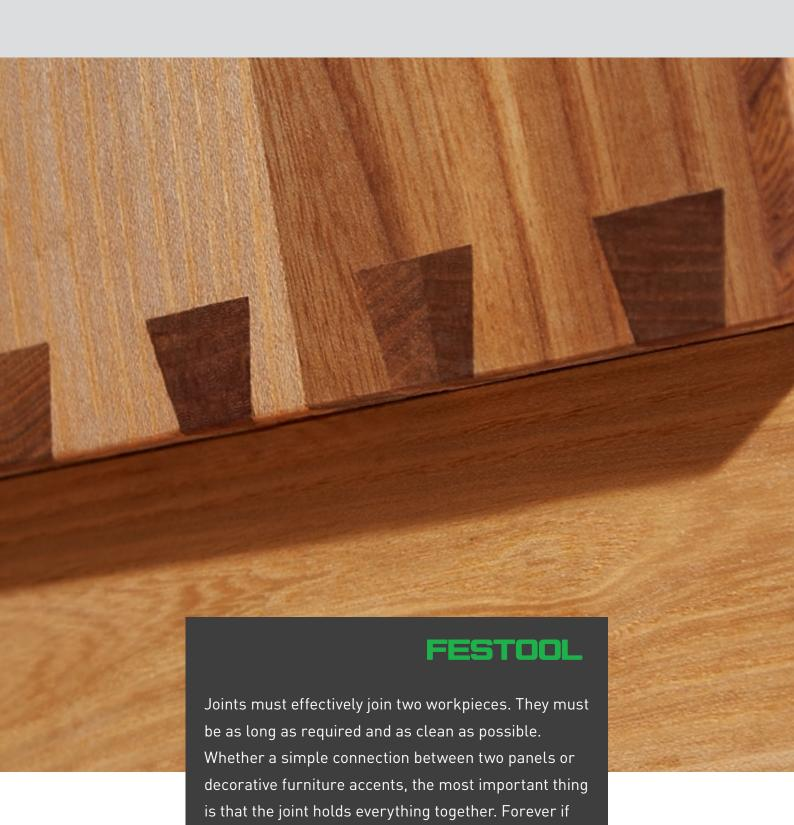


The shelving holes and trench in the back panel were cut using the following tools: an OF 1010 router, the special guide rail and cutter set for making shelving holes, a guide rail adapter, and an 8 D 8/20 mm trench cutter.

Fitting perfectly forever. Linking function with aesthetics.







possible.

Wood joinery



Classic wood joinery in its most beautiful form – produced quickly and easily by using the different accessory templates from Festool.






Cutting dovetails can be painstaking manual work. Or it can be done quickly and easily by using the VS 600 joining system. Because here, the router, template and copying ring are perfectly $matched \ to \ each \ other \ so \ that \ precise \ results \ can \ be \ produced.$













Slot joints

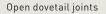




The system for perfect joints.

With the VS 600 template, dovetail joints or finger joints that fit perfectly can be quickly produced – for working widths of up to 650 mm. The templates can be changed without difficulty. And if several work pieces are to be routed one after the other, then the template can simply be lifted so that the work pieces can be removed. By using the patented swivelling segment, simultaneous doweling of the bottom and sides is possible.













Normal dowel joints



The dovetail pattern was produced using an OF 1010 router and the basic VS 600 unit as well as different templates with suitable edge/dovetail cutters or 8 mm spiral cutter.

Join profiled panels together perfectly



There are highly demanding joining tasks everywhere – in the kitchen, the bathroom and the dining room. The APS routing template lets you complete these tasks perfectly and with little effort.



It is difficult to join rounded off or profiled wood panels at 90° angles. It is easier to use the APS benchtop template because clean edge joints are then guaranteed. The template allows precise results – even for repeated cutting in the same trench. The routing template can be re-positioned on the surface so that benchtops of up to 900 mm wide can be joined.



Perfect joining.

Using the benchtop joining template is simple - an MFS template profile serves as the attachment base. Depending upon the width of the panel, the APS can be moved along the edge to lengthen the cutting distance. The two keyhole templates serve as guides for routing standard fittings on the bottom of the panel.



Festool develops tools for **practical** applications.

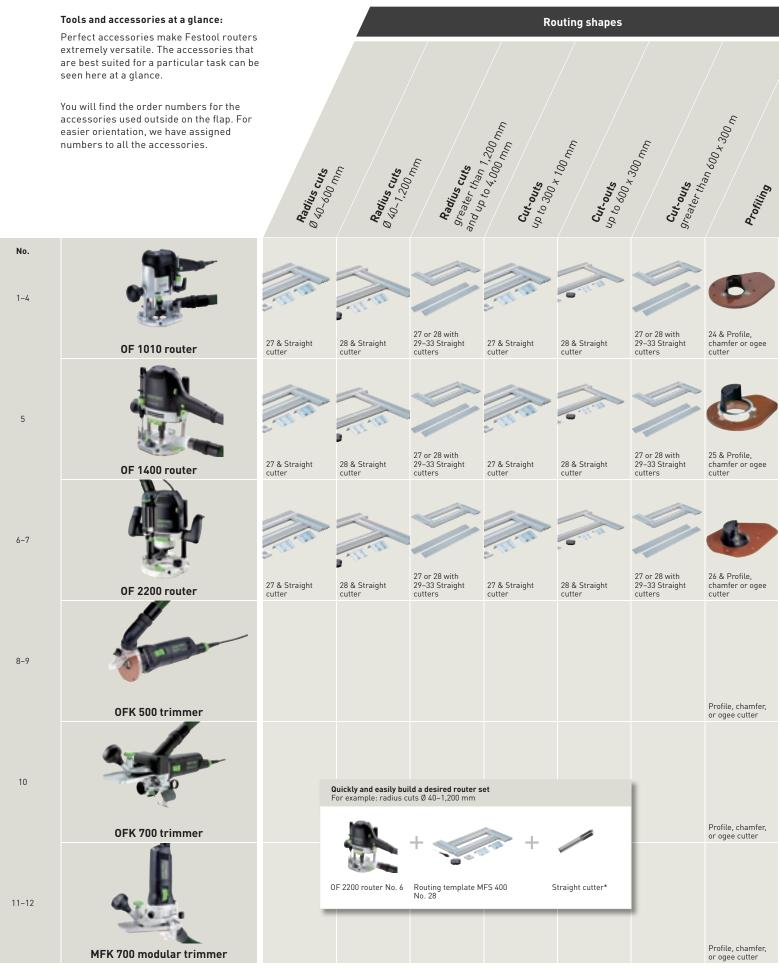
All solutions from Festool were developed from practical applications – and tested by professionals in their daily work. This is the way that custom made routers and practical accessories for day to day work came about, such as the benchtop template, which allows rounded off and profiled wood panels to be joined precisely together.



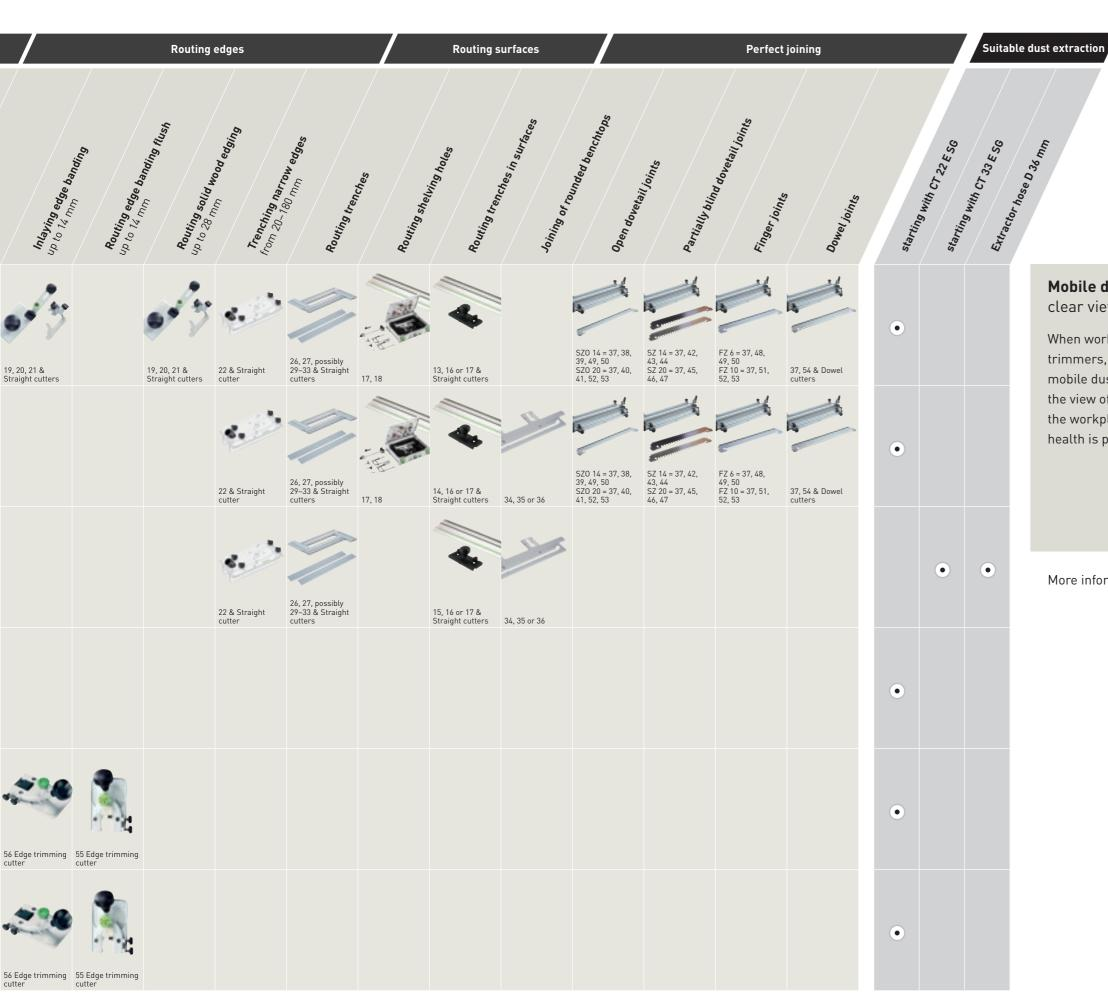


For joining the panels, a Festool OF 1400 router, an APS routing template and a 12 D 14/45 mm straight cutter were used.

Everything for edges, curves and surfaces.



 $^{^{*}}$ You will find the complete router program in our main catalogue, at your dealer or on our homepage.





Mobile dust extractors – for a clear view and clean work.

When working with routers and trimmers, Festool suggests using mobile dust extractors. In this way, the view of the workpiece is optimal, the workplace stays clean and your health is protected.



More information can be found at www.festool.com.au

Routing and edge routing
The items included for routing and edge routing contain the parts necessary for immediate use.

No.	Technical specifications	Comments/Dimensions	Order No.
1	OF 1010 EBQ-Set	with guide rail FS 800/2, in a SYS 3 SYSTAINER	574185
2	OF 1010 EBQ-Plus	in a SYS 3 SYSTAINER	574237
3			
4			
5	OF 1400 EBQ-Plus	In a SYS 4 SYSTAINER	574411
6	0F 2200 EB-Plus	In a SYS 4 SYSTAINER	574274
7	OF 2200 EB-Set	as per 574260 with accessory Systainer SYS 2	574300
8	OFK 500		574253
9			
10	OFK 700-Plus	in a SYS 2 SYSTAINER	574408
11			
12	MFK 700 EQ-Plus	in a SYS 2 SYSTAINER	574418

Router accessories

Items included comprise all the accessories necessary for immediate use of the power tool. From the numbering in the tool/accessory overview, you can find out

No.	Product	Order No.	Suitable fo
13	Guide stop for use with the FS guide system FS, with support	488752	0F 101
14	Guide stop	492601	OF 140
	Guide stop	494680	OF 220
15	plus 2 extra quide bars	495247	01 220
16	Guide rails in lengths of 800 mm to 5,000 mm		For all Festor
			router
17	Guide rail with row of holes, length 1,080 mm	491621	OF 1010, OF 140
18	Drill bit set for drilling shelving holes including router bits, in a SYS 1 Systainer	583291	OF 1010, OF 140
19	Edging plate	486058	OF 101
20	Angle arm	486052	OF 101
21	Chip guard	486242	0F 101
22	Routing accessory	495246	For all Festor router
23	Systainer OF accessories complete assortment of stops and bases, in a SYS 2 2200 SYSTAINER, metric	495248	OF 220
24	Base with wide cover OF 1010	493139	0F 10
25	Base with wide cover OF 1400	493233	0F 140
26	Base with wide cover OF 2200	494682	OF 220
27	Routing template MFS 400	492610	OF 1400, OF 220
28	Routing template MFS 700	492611	OF 1400, OF 22
	Extension profiles, each 2x with scales		MFS 400/7
29	200 mm	492722	MFS 400/7
30	400 mm	492723	MFS 400/7
31	700 mm	492724	MFS 400/7
32	1,000 mm	492725	MFS 400/7
33	2,000 mm without scale	492726	MFS 400/70
34	Worktop template APS 900 for router bit diameters of 14 mm and 30 mm copying ring edge joining template	492727	OF 1400, OF 220
35	Spiral Straight cutter HW shank 12 mm	491110	OF 1400, OF 220
36	Straight cutter HW shank 12 mm	491089	OF 1400, OF 220
37	VS 600 basic unit for templates	488876	OF 1010, OF 140
38	Open dovetail joint template SZO 14, slot size 14 mm	491152	OF 1010, OF 1400
39	Edge/dovetail cutter HW shank 8 mm, D 14,3, 10°	491164	OF 1010, OF 1400
40	Open dovetail template SZO 20, slot size 20 mm	491153	OF 1010, OF 1400
41	Edge/dovetail cutter HW shank 8 mm, D 20, 10°	491165	OF 1010, OF 1400
42	Partially blind dovetail joint template SZ 14, slot size 14 mm	488877	OF 1010, OF 1400
43	Edge/dovetail cutter HS shank 8 mm, D 14,3, 15°	490991	OF 1010, OF 1400
44	Edge/dovetail cutter HW shank 8 mm, D 14,3, 15°	490992	OF 1010, OF 1400
45	Partially blind dovetail joint template SZ 20, slot size 20 mm	488878	OF 1010, OF 1400
46	Edge/dovetail cutter HS shank 8 mm, D 20, 15°	490995	OF 1010, OF 140
47	Edge/dovetail cutter HW shank 8 mm, D 20, 15°	490996	OF 1010, OF 140
48	Slot joint template FZ 6, slot size 6 mm	488879	OF 1010, OF 1400
49	Spiral Straight cutter HS shank 8 mm, D 6	490944	OF 1010, OF 1400
50	Spiral Straight cutter HW shank 8 mm, D 6	490978	OF 1010, OF 1400
51	Slot joint template FZ 10, slot size 10 mm	488880	OF 1010, OF 140
52	Spiral Straight cutter HS shank 8 mm, D 10	490946	OF 1010, OF 140
53		490980	OF 1010, OF 140
	Spiral Straight cutter HW shank 8 mm, D 10		OF 1010, OF 1400
54	Joining system dowel unit in a 32 mm grid	488881	special copying rir

Trimmer accessories

Technical specifications belongs to Order No. 495165 OFK 700, MFK 700 55 Router base 1.5° Router base 0° 491427 OFK 700, MFK 700

You will find the complete router program in our main catalogue, at your dealer or on our homepage www.festool.com.au.

FESTOOL

www.festool.com.au

Tooltechnic Systems (AUST) Pty Ltd

Postal address: PO Box 4401 Dandenong South VIC 3164 Phone: 1800 063 900 Fax: 03 9799 9766 Service Hotline: 1800 063 900

E-mail: sales@festool.com.au

www.**festool**.co.nz

Tooltechnic Systems (NZ) Ltd

Postal address: PO Box 258-078 Greenmount 2141, Auckland Phone: (09) 272 2220

Fax: (09) 272 2230

E-mail: sales@tooltechnic.co.nz

Festool

Dealer

Not responsible for errors. All rights reserved. Products may differ from those pictured.